

Simply Unique Diaphragm Valves

Unique DV-ST UltraPure

Application

Alfa Laval Unique diaphragm valves offer a complete range covering every need, for use in sterile and ultra-hygienic processes. The Unique diaphragm valves include a wide variety of valve bodies, diaphragms, actuators, handles, automation and control units.

Standard Design

With its modular design, almost all configurations are feasible. The valve comprises:

- Valve body
- Diaphragm
- Handle or actuator
- Automation and control units

Documentation

All UltraPure valves are delivered with our comprehensive Q-Doc documentation package, which includes:

- 3.1/ MTR traceability certificate corresponding to EN 10204
- FDA Declaration of conformity to FDA (CFR 21: 177.2600 or 177.1550)
- USP Certificate of conformity to USP Class VI (Chapter 88, biological reactivity test)
- TSE/ADI Declaration (Transmissible Spongiform Encephalopathy/Animal Derived Ingredients)
- Surface finish conformity declaration

The following documentation is available upon request:

- Surface finish certificate (Ra test results)
- ATEX certificate

Valve Body Design

The valve bodies are available in a wide variety of valve types and configuration options (dimension standards, connections, surface finish and material).

- 2-way valves
- T-valves
- Tank outlet valves
- Tandem valves
- Multi-port valves

Material and surface finish:

2-way valves are available in forged or cast material. T-valves, tank outlet valves and tandem valves are available in forged. Multiport valves are made from block material.



Valve types	Cast CF3M (316L)	Forged 1.4435 (316L)	Block 1.4435 (316L)
2-way valve	\checkmark	\checkmark	
T-valve		\checkmark	\checkmark
Tank outlet valve		✓	✓
Tandem valve		\checkmark	\checkmark
Multi-port valve			✓

Туре		
	Cast	Forged and block
Material	CF3M (316L)	1.4435 (316L)
Delta ferrite	< 2.0%	< 0.5%
Sulphur content	< 0.04%	0.005-0.017%
Internal surface finish ¹⁾	Ra < 0.6µm	Ra < 0.5µm Ra < 0.4µm EP ²⁾
External surface finish	Blasted	Blasted

1) Other surface finishes are available on request.

0,6µm = SF2, 0,5µm = SF1, 0,4µm = SF4

²⁾ Electro Polished

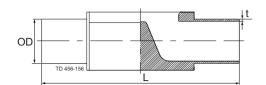
Modular design

With its modular design, almost all configurations are feasible. The valve comprises:

- Valve body
- Diaphragm
- Handle or actuator
- Automation and control units



Dimensions 2-way valve bodies:

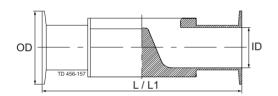


Weld ends: (mm)

Port	Port size Length ASME BPE		ASME BPE	ISO 2037	Series	Series	BS 4825
					A/DIN	B/ISO	
DN	Inch	L	OD x t				
8	1⁄4"	89	6.35 x 0.89 ¹⁾	12.00 x 1.00 ¹⁾	10.00 x 1.00 ¹⁾	13.50 x 1.60 ¹⁾	
10	³ ⁄8"	89	9.53 x 0.89 ¹⁾	12.70 x 1.00 ¹⁾	13.00 x 1.50	17.20 x 1.60	
15	1⁄2"	110	12.70 x 1.65	17.20 x 1.00 ¹⁾	19.00 x 1.50	21.30 x 1.60	12.70 x 1.20 ¹⁾
20	3/4"	119	19.05 x 1.65	21.30 x 1.00 ¹⁾	23.00 x 1.50	26.90 x 1.60	19.05 x 1.20 ¹⁾
25	1"	129	25.40 x 1.65	25.00 x 1.20	29.00 x 1.50	33.70 x 2.00	25.40 x 1.60
40	1 1⁄2"	161	38.10 x 1.65	38.00 x 1.20	41.00 x 1.50	48.30 x 2.00	38.10 x 1.60
50	2"	192	50.80 x 1.65	51.00 x 1.20	53.00 x 1.50	60.30 x 2.00	50.80 x 1.60
65	2 1⁄2"	218	63.50 x 1.65 ¹⁾	63.50 x 1.60 ¹⁾	70.00 x 2.00	76.10 x 2.00 ²⁾	63.50 x 1.60 ¹⁾
80	3"	256	76.20 x 1.65 ¹⁾	76.10 x 1.60 ¹⁾	85.00 x 2.00	88.90 x 2.30	76.20 x 1.60 ¹⁾

¹⁾ Forged only

2) Cast valves 76.10 x 2.30



Clamp ends: (mm) Port size Length Length Clamp ASME BPE Clamp ISO 2852 Clamp DIN 32676 Clamp DIN 32676 Clamp for BS 4825 for Series B/ISO for ASME BPE for ISO 2037 for Series A/DIN OD DN L12) OD ID Inch OD ID OD ID ID OD ID 10.00 1) 8 1⁄4" 65 65 25.00 4.57 1) 34.00 25.00 8.00¹⁾ 25.0 10.3¹⁾ 7.75 1) 10.70 1) 14.0¹⁾ 3∕8" 10.001) 25.0 10 65 65 25.00 34.0 34.00 15 1⁄2" 108 89 25.00 9.40 34.00 15.20 1) 34.00 16.001) 50.5 18.1¹⁾ 25.00 9.50 20.001) 50.5 19.30 1) 23.71) 20 3⁄4" 118 102 25.00 15.75 50.50 34.00 25.00 15.90 29.71) 25 1" 50.50 22.10 50.50 22.60 50.50 26.001) 50.5 50.50 22.20 127 114 40 11⁄2" 159 140 50.50 34.80 50.50 35.60 50.50 38.001) 64.0 44.3¹⁾ 50.50 34.90 50.00¹⁾ 50 64.00 47.50 64.00 48.60 64.00 56.3¹⁾ 64.00 47.60 2" 191 159 77.5 66.00¹⁾ 65 21⁄2" 216 194 77.50 60.20 1) 77.50 60.30 1) 91.00 91.0 72.1¹⁾ 77.50 60.30 1) 80 3" 254 222 91.00 72.90 1) 91.00 72.90 1) 106.00 81.001) 106.0 84.31) 91.00 73.00 1)

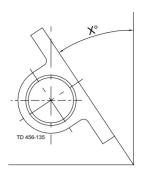
1) Forged only

²⁾ ASME BPE Clamp, short version, forged valves only

Other sizes and connections available on request.

Drain angle x :

Por	t size	ASME BPE	ISO 2037	Series A/	Series B/	BS 4825
DN	Inch			DIN11866	ISO 1127	
8	1/4"	37°	27°	27°	22°	37°
10	3/8"	33°	28°	28°	31°	35°
15	1⁄2"	32°	23°	23°	18°	33°
20	3/4"	26°	23°	23°	15°	27°
25	1"	21°	25°	21°	20°	25°
40	1 1⁄2"	24°	24°	22°	18°	24°
50	2"	24°	24°	23°	20°	24°
65	2 1⁄2"	20°	22°	19°	15°	22°
80	3"	21°	25°	22°	15°	25°



Drain angle x :

Other valve body configurations

T-valve body:

Alfa Laval also offers T-valve bodies where the weir of the T-valve is as close as possible to the internal contour of the main tube and thereby minimises dead leg.

The T-valves are available as machined from block or from forged material.





For dimensions and further details, please contact Alfa Laval.

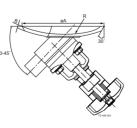
Tank outlet valve body:

Alfa Laval also offers compact tank outlet valves with minimised dead leg and complete drainability. The tank outlet valves are available as machined from block or from forged material and is available both as a tank bottom valve and a tank wall valve.



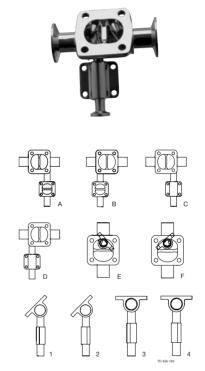


DN	øA	в	R					
DN	(mm)	(mm)	(mm)					
15 (½")	90	6	500					
20 (¾")	100	6	600					
25 (1")	120	6	750					
40 (1½")	150	6	900					
50 (2")	180	6	1000					
Other din	Other dimensions on request							



Tandem valve body:

The tandem valves are available in a wide variety of angles and positions. Tandem valves are available as machined from block or from forged material.



For dimensions and further details, please contact Alfa Laval.

Multi-port valve body:

Multi-port valves are a space and time saving alternative to valve clusters. Alfa Laval offers customised solutions for both simple and complex processes.



For more details, please contact Alfa Laval.

Diaphragm design:

The diaphragms are available in soft elastomers (EPDM, FPM and Silicone) as well as hard elastomers (PTFE and TFM).

The hard elastomers are supported by a soft elastomer (EPDM or FPM). The 2-piece design allows the two elastomers to work independently of each other, thereby reducing tension caused by different thermic properties.

Diaphragms are available with 3 different types of connection: thread, bayonet and button connection.

- Threaded connections are used on all soft elastomers ≥ DN 25 (1")
- Bayonet connections are used on all hard elastomer ≥ DN 15 (1/2")
- Button connections are used on all small sizes.

Material selection:

Each application has different working conditions and therefore different demands on the diaphragm. In order to select the most suitable diaphragm for your application, the following factors should be considered:

- Working pressure
- Application temperatures
- Process fluids (product, cleaning liquid, sterilisation, passivation, etc.)

Soft elastomers (EPDM, FPM and Silicon) are suitable for most applications and for high working temperatures. A typical feature of soft elastomer diaphragms is their suitability for mechanical polluted media. In addition, EPDM is suitable for continuous steam application, whereas FPM is not recommended for use in steam applications.

Hard elastomers offer the highest possible degree of chemical resistance. Our TFM (PFTE grade) elastomer is a more flexible material and has some of the features of soft elastomer including for example low creep.

for further information, please see the following page or contact Alfa Laval for further guidance.

Diaphragm properties:

Code	Description	Temperature recommendations °C		Documentation		Available sizes	Available I	Diaphragm coi	nnections:		
		Min.	Max.	Max.	FDA	USP	TSE		Button	Thread	Bayonet
			Liquid	Steam							
S2	EPDM	-40°C	130°C	150°C ¹⁾	1	\checkmark	\checkmark	DN 8 - 100	DN 8 - 20	DN 25 - 100	
93/70	PTFE/FPM	-5°C	175°C	150°C ²⁾	1	\checkmark	\checkmark	DN 8 - 100	DN 8 - 10		DN 15 - 100
93/S2	PTFE/EPDM	-5°C	175°C	150°C ²⁾	1	\checkmark	\checkmark	DN 15 - 100			DN 15 - 100
LC/S2	TFM/EPDM	-5°C	175°C	150°C ²⁾	1	\checkmark	\checkmark	DN 8 - 100	DN 8 - 10		DN 15 - 100

¹⁾ Continuous temperature

²⁾ 40 min. steam sterilisation

3) FPM on request

FDA - Declaration of conformity to FDA (CFR 21: 177.2600 or 177.1550)

USP - Certificate of conformity to USP Class VI (chapter 88, biological reactivity test)

TSE/ADI Declaration (Transmissible Spongiform Encephalopathy /Animal Derived Ingredients)

Handle and actuator options:

The diaphragm valves can be operated by a handle or a pneumatic actuator. Alfa Laval offers 4 different types of manual handles and 3 different types of pneumatic actuators. The special design of the actuators enables quick conversion of the control function (NC to Air/Air to NO) and permits adjustment of the spring pressure to optimise the sealing life.

The handles and actuators are available in different materials: Stainless Steel (SS), Composite (C) and with various features and options.

Actuators

Model	SS/SS	C/SS	C/C
	DN 8 - 50	DN 8 - 80	DN 15 - 50 & 100
Sizes	1/4" - 2"	1/4" - 3"	1/2" - 2" & 4"
Housing	Stainless steel	PPS / PP-GF ¹⁾	PPS / PP-GF ¹⁾
Intermediate part	Stainless steel	Stainless steel	PPS / PP-GF ¹⁾
Compressor, stem	Stainless steel	Stainless steel	Stainless steel ²⁾
Max. working pressure	10 bar	10 bar	10 bar
Max. temperature control media	80°C	50°C	50°C
Max. pressure control media	6 bar	6 bar	6 bar
ATEX, Ex II 2GDc	✓	\checkmark	
Optical positioner	✓	✓	✓
Interchangable control function		\checkmark	✓ 4)
Adjustable spring pressure	✓	✓	✓
Autoclavable	✓ 3)	✓ 3)	✓ 3)

1) PPS (Polyphenylene sulphide) for sizes up to 2" and PP (Polypropylene) with glass fibre or sizes from 2 1/2" and up

²⁾ Compressor for 4" (DN100) is made from Aluminium

³⁾ 121°C for max. 60 min

⁴⁾ NO + A/A actuator in C/C is not possible to mount on PTFE diaphragm.

Handles

	R	T		
Model	SS/SS	SS/SS	SS/SS	C/C
Qi=-	DN 8 - 50	DN 65 - 80	DN 8 - 80	DN 15 - 50
Size	1/4" - 2"	21⁄2" - 3"	1/4" - 3"	1/2" - 2"
Handwheel	Stainless steel	Stainless steel	POM ²⁾	PP
Bonnet	Stainless steel	Stainless steel	Stainless steel	PP
Spindle + compressor	Stainless steel	Stainless steel	Stainless steel	Brass
Max. working pressure	10 bar	10 bar	10 bar	10 bar
Overclosure protection	\checkmark	\checkmark	\checkmark	✓
Optical positioner	\checkmark	\checkmark	\checkmark	\checkmark
Lockable (if ordered)				✓
Autoclavable	✓ 3)	✓ 3)	✓ 3)	✓ 4)

¹⁾ For DN 65 and up, the compressor is nickel plated cast iron

²⁾ POM (Polyoxymethylene)

³⁾ 121°C for max. 60 min.

⁴⁾ Max. working temperature 80°C

Automation and control units:

A wide range of automation and control units are available for actuators consisting of:

- Controls unit
- Indication units
- Electrical ATEX units
- Stroke limiters

Ordering

The valves are sold as complete valves and the item numbers for the standard program are included in the ordering leaflets. For other configurations please specify:

- Port size
- Body configuration
- Tube standard
- Connection
- Surface finish
- Stainless steel quality
- Diaphragm type
- Handle or actuator type
- Additions including hash marks, leakage detection etc.

ESE01735EN 1304

Alfa Laval reserves the right to change specifications without prior notification. ALFA LAVAL is a trademark registered and owned by Alfa Laval Corporate AB.

© Alfa Laval