

Alfa Laval GJ PF

Rotary jet heads

Introduction

The Alfa Laval GJ PF is a rotary jet head tank cleaning machine for industrial environments. Designed to clean tanks with capacities from 15-150 m³ it combines pressure and flow to create high-impact cleaning jets that rotate in a repeatable and reliable 360-degree cleaning pattern.

The Alfa Laval GJ PF minimizes the consumption of water and cleaning media. The gear train, which uses food-grade lubricants, reduces the risk of particle damage to the machine during operation. Easy to customize to meet customer requirements, it allows companies to spend less time cleaning and more time producing.

Applications

The Alfa Laval GJ PF is designed for the removal of the toughest residues from industrial tanks across a broad range of industries, such as the home care, chemical, pulp and paper, ethanol, starch, and oil industries.

Benefits

- 60% faster cleaning = more time for production
- Saves up to 70% of your cleaning cost
- Eliminates the need for confined space entry for manual tank cleaning
- High-impact cleaning in a 360° repeatable cleaning pattern
- Cleaning process can be validated using Alfa Laval Rotacheck
- Slim design makes it possible to insert through small tank inlet openings

Standard design

The choice of nozzle diameters can optimize jet impact length and flow rate at the desired pressure.

Alfa Laval offers a wide range of tank cleaning machines suitable for different duties and industries.

An alternative that offers performance similar to the Alfa Laval GJ PF is the Alfa Laval MultiJet 25. The MultiJet 25 is ideal for applications that require 2.1. material certification and/or ATEX certification.

Working principle

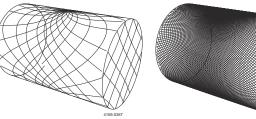
The high-impact jet stream from the Alfa Laval GJ PF rotary jet head covers the entire surface of the tank interior in a successively denser pattern. This achieves a powerful



mechanical impact with a low volume of water and cleaning media.

The flow of the cleaning fluid makes the nozzles perform a geared rotation around the vertical and horizontal axes. In the first cycle, the nozzles lay out a course pattern on the tank surface. The subsequent cycles gradually make the pattern denser until at full cleaning pattern is reached. Once the full cleaning pattern is reached, the machine will start over again and continue to perform the next full cleaning pattern.

Cleaning Pattern



First Cycle

Full Pattern

The above drawings show the cleaning pattern achieved on a cylindrical horizontal vessel. The difference between the first

cycle and the full pattern represents the number of additional cycles available to increase the density of the cleaning.

TECHNICAL DATA

Lubricant:	Food grade	
Max. throw length:	14 - 20 m	
Pressure		
Pressure Working pressure: Recommended pressure:	3 - 28+ bar	

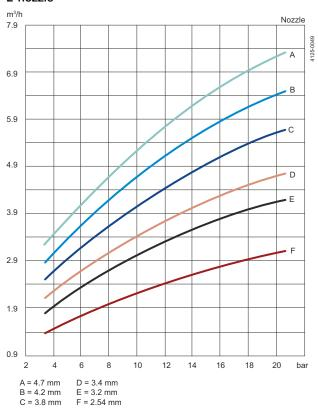
Working pressure.	5 - 20+ bai
Recommended pressure:	4 - 20 bar
PHYSICAL DATA	
Materials:	316L, PPS, PTFE, EPDM (FKM and FFKM available)
Temperature	
Max. working temperature:	90 °C
Max. ambient temperature:	140 °C
Weight:	4.5 kg
Finish	
Surface finish:	0.8 µm
Connections	
Standard thread:	11/2" Rp (BSP) or NPT, female
Available option:	1.5" weld, 1.5" tri-clamp, 1.5" ISO 2037 slip fit, 1.5" DIN R1 slip fit, 1.5" DIN R2 slip fit

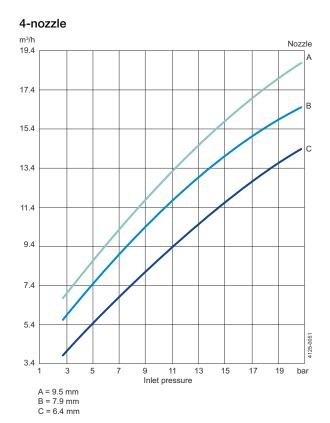
Caution

Avoid hydraulic shock, hard and abrasive particles in the cleaning liquid, as this can cause increased wear and/or damage of internal mechanisms. In general, a filter in the supply line is recommended. Do not use for gas evacuation or air dispersion. For steaming we refer to the manual.

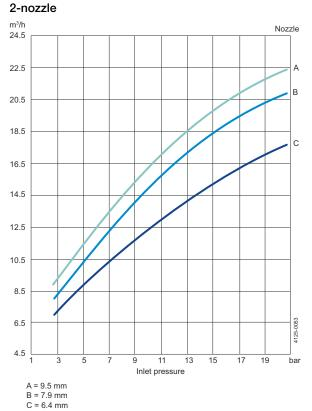
Flow Rate



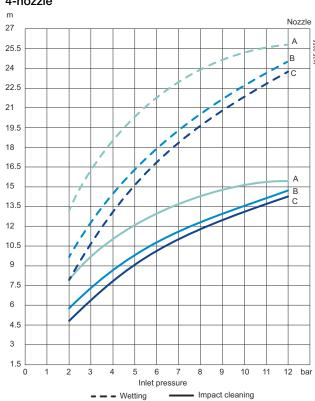




Impact

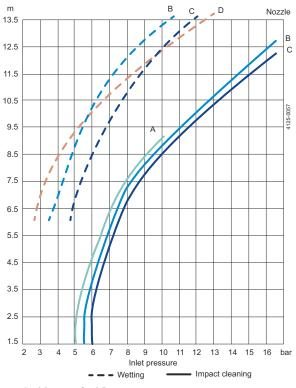


4-nozzle

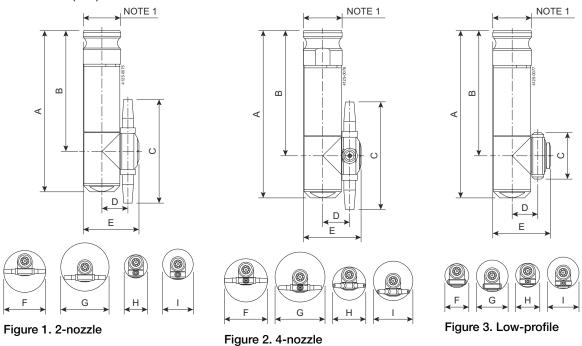


A = 2 x Ø6.4 mm B = 2 x Ø7.9 mm C = 2 x Ø9.5 mm

Cleaning Time



Dimensions (mm)



2-nozzle (mm)

,	•							
Α	В	С	D	E	F	G	Н	I
272	204	175	44	94	176	202	98	129



4-nozzle (mm)

Α	В	С	D	Е	F	G	Н	ı
272	204	175	44	94	176	202	134.47	160.35



NOTE 1: 1-1/2" FNPT/2" CAMLOCK OR 1-1/2" BSP/2" CAMLOCK (option shown above)

Low-profile version (mm)

Α	В	С	D	E	F	G	Н	I
272	204	76	42	94	97	129	97	129

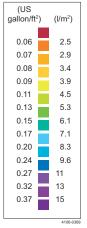


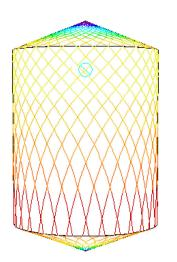
NOTE 1: 1-1/2" FNPT/ 2" CAMLOCK OR 1-1/2" BSP/2" CAMLOCK (option shown above)

TRAX simulation tool

TRAX is a unique software that simulates how the Alfa Laval GJ PF performs in a specific tank or vessel. The simulation gives information on wetting intensity, pattern mesh width and cleaning jet velocity. This information is used to determine the best location of the tank cleaning device and the correct combination of flow, time, and pressure to implement. A TRAX demo containing different cleaning simulations covering a variety of applications can be used as a reference and documentation for tank cleaning applications. The TRAX demo is free and available upon request.

Wetting Intensity







D 9.1, H 14.7, 2 x Ø7.94, time 4.25 min

D 9.1, H 14.7, 2 x Ø7.94, time 17 min

This document and its contents are subject to copyrights and other intellectual property rights owned by Alfa Laval Corporate AB. No part of this document may be copied, re-produced or transmitted in any form or by any means, or for any purpose, without Alfa Laval Corporate AB's prior express written permission. Information and services provided in this document are made as a benefit and service to the user, and no representations or warranties are made about the accuracy or suitability of this information and these services for any purpose. All rights are reserved.

200006881-1-EN-GB © Alfa Laval Corporate AB